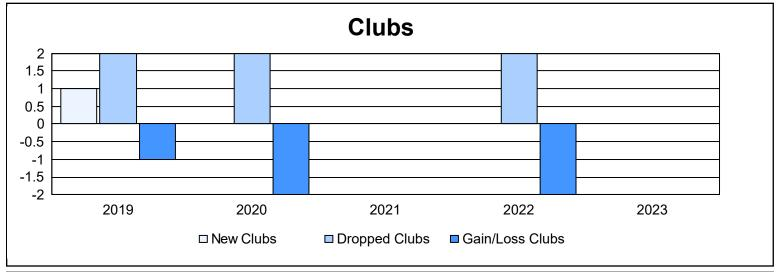
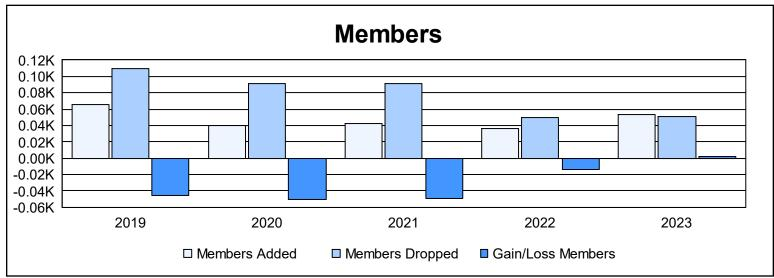
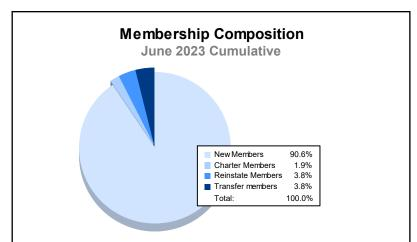
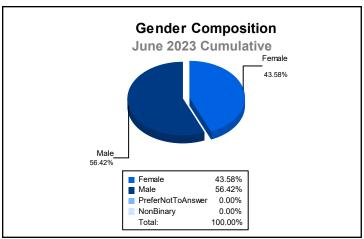
District 6 C As of June 2023 Cumulative

Year	New Clubs	Dropped Clubs	Gain/ Loss Clubs	New Members	Charter Members	Reinstate Members	Transfer Members	Total Member Added	Total Members Dropped	Gain/ Loss Members
2018-2019	1	2	-1	29	35	0	1	65	110	-45
2019-2020	0	2	-2	33	0	3	4	40	91	-51
2020-2021	0	0	0	35	0	4	3	42	91	-49
2021-2022	0	2	-2	29	0	2	5	36	50	-14
2022-2023	0	0	0	48	1	2	2	53	51	2
Average	0	1	-1	35	7	2	3	47	79	-31









MBR0065 Page 2 of 2 8/7/2023 3:46:17PM